

# Submersible Grinder Pump Type ABS Piranha 08 -110

Submersible pumps for problem-free pumping of sewage containing faecal matter in pipe lines from 11/4" (DN 32).

## **Applications**

Piranha submersible pumps have been designed for effective and economic dewatering using discharge lines of small diameter, in private, municipal and industrial areas.

- Sewage removal from living units and houses in remote settlements where the laying of a conventional sewer would be too expensive, where large ground undulations are present or where it is only possible to lay pipe lines of small diameter.
- Sewage removal from motorway resting sites, communal buildings and for renovation of buildings or areas of a city.
- For use in slaughter houses, food processing plants, paper factories, agriculture and similar areas.
- Piranha 08 and 09 are specially designed for private and domestic applications.
- Maximum allowable temperature of the medium is 40 °C, or short term to 60 °C (max. 5 minutes).

#### Construction

The water pressure-tight, encapsulated fully flood-proof motor and the pump section form a compact, robust, unit construction.

#### Bearings

The stainless steel motor shaft is supported in lubricated-for-life ball bearings.

## Shaft sealing

Piranha 08 - S26: Between motor and hydraulic section by means of a high quality sealing unit using a silicon carbide mechanical seal. Seal at motor side is by oil lubricated lip seal.

Piranha PE30/2C - 110/2E: Double mechanical seals, SiC-SiC at the hydraulic side, SiC-C at the motor.

All seals are independent of direction of rotation and resistant to temperature shock.

#### Discharge

Piranha 08 and 09: DN 32 flange with G  $1\frac{1}{4}$ " internal thread. Piranha S10 - S26 and PE30/2C: DN 32 flange (G  $1\frac{1}{4}$ " threaded adaptor available as accessory).

Piranha PE55/2E - PE110/2E: DN 50 with DIN-flange.

#### Shredding system

Spiral bottom plate and stationary cutter ring combined with a shredding rotor located before the impeller, for optimum blockage-free running.



#### Temperature monitoring

Thermal sensors in the stator to switch off the pump in the case of overheating and switch on automatically after cooling down (optional for non-Ex Piranha-S model). Temperature and leakage relays are required (see accessories table).

#### Seal monitoring

DI system consisting of a sensor in the motor and oil chambers which signals an inspection alert if there is leakage at the shaft seals (not in oil chamber on Ex Piranha-S). Not available for Piranha 08 and 09; optional for non-Ex Piranha-S. Temperature and leakage relays are required (see accessories table).

#### **Features**

- Unique Piranha shredding system capable of shredding items such as cloths and plastic bags.
- For the pumping of wastewater containing sewage, offal, organic and industrial effluent.
- Piranha 08 and 09 fitted with MF modular motor; Piranha-S with AS, Piranha PE with XFP Premium Efficiency IE3.
- Piranha 08 and 09 available as KS version with float switch.
- Small discharge lines from 11/4" (DN 32).
- Installations are possible where large ground undulations are present.
- Standard and Ex-versions (see motor data).
- Piranha 08 and 09 have capacitor in upper lid and do not require a control box.
- Low installation costs due to small diameter discharge pipework.

1

#### Motor

Three-phase 400 V or single-phase 220-240 V, 50 Hz, 2-pole (2900 r/min) or 4-pole (1450 r/min).

Cooled by amply dimensioned cooling areas.

Piranha 08 & 09: insulation class F, protection type IP68, non-Ex only.

**Piranha S10 - S26:** insulation class F, protection type IP 68, Ex and non-Ex.

**Piranha PE30/2C - PE110/2E:** Premium Efficiency IE3 with NEMA Class A temperature rise, insulation class H, protection type IP 68, Ex only.

Explosive-proof versions are in accordance with international standard ATEX II 2G Ex h db IIB T4 Gb.

Types of operation and frequency of starting: Piranha-S has been designed for intermittent use only (S3, 25%) when dryinstalled, and continuous use (S1) when submerged. Pumps of the Piranha-PE series have been designed for continuous operation S1 when either submerged or dry-installed.

#### **Materials**

Upper lid *	Stainless steel 1.4301 (AISI 304)
Motor housing	Cast iron EN-GJL-250
Rotor shaft	Stainless steel 1.4021 (AISI 420)
Volute	Cast iron EN-GJL-250
Impeller **	Cast iron EN-GJL-250
Fasteners	Stainless steel 1.4401 (AISI 316)

<sup>\*</sup> Piranha 08 and 09. \*\* Polyamide for Piranha 08

### Technical data

Piranha	Disch	narge	Motor	power **	Rated	Rated	Speed	Cable size ***	Weight ****
W = 1-phase D = 3-phase	Flange DN	Internal thread *	(k\ P <sub>1</sub>	N) P <sub>2</sub>	current (A)	voltage (V)	(r/min)		(kg)
08W	32	G 1¼"	1.41	1.00	6.41	220-240 1~	2900	3G1.0	18
08D	32	G 1¼"	1.34	1.00	2.71	400 3~	2900	4G1.0	18
09W	32	G 1¼"	2.56	1.84	11.60	220-240 1~	2900	3G1.0	23
09D	32	G 1¼"	2.56	2.00	4.64	400 3~	2900	4G1.0	23
S10/4W <sup>(1</sup>	32	G 1¼"	1.69	1.00	7.49	220-240 1~	1450	4G1.5	32
S12/2W <sup>(1</sup>	32	G 1¼"	1.77	1.20	8.22	220-240 1~	2900	4G1.5	32
S12/2D	32	G 1¼"	1.69	1.20	3.29	400 3~	2900	4G1.5	32
S13/4D	32	G 1¼"	1.93	1.30	3.60	400 3~	1450	4G1.5	32
S17/2W <sup>(1</sup>	32	G 1¼"	2.36	1.65	10.60	220-240 1~	2900	4G1.5	32
S17/2D	32	G 1¼"	2.31	1.70	3.97	400 3~	2900	4G1.5	32
S21/2D	32	G 1¼"	2.79	2.10	4.75	400 3~	2900	4G1.5	34
S26/2D	32	G 1¼"	3.43	2.60	5.64	400 3~	2900	4G1.5	37
PE30/2D-C	32	G 1¼"	3.42	3.00	5.58	400 3~	2900	7G1.5	85
PE55/2D-E	50 DIN	-	6.08	5.50	10.30	400 3~	2900	10G1.5	126
PE70/2D-E	50 DIN	-	7.74	7.00	13.50	400 3~	2900	10G1.5	130
PE90/2D-E	50 DIN	-	9.84	9.00	17.00	400 3~	2900	10G1.5	152
PE110/2D-E	50 DIN	-	12.10	11.00	20.10	400 3~	2900	10G1.5	152

<sup>\*</sup> Piranha 08 and 09 flange has internal thread. Piranha S10/4 - S26/4 and Piranha PE30/2D-C have threaded flange adaptor as optional accessory.

Start: 125-160µF.

Run:  $40\mu F$  (2x20 $\mu F$ ) for S10/4W,  $30\mu F$  for S12/2W and S17/2W.

The recommended start time for the motors is two seconds.

TECHNICAL DATASHEET 2

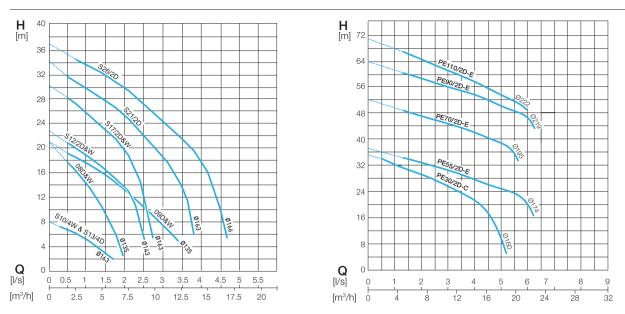
<sup>\*\*</sup>  $P_1$  = Power at mains.  $P_2$  = Power at motor shaft.

<sup>\*\*\*</sup> Piranha S10/4 Ex and Piranha S10 /4- S26/2 with Di and klixon: 7G1.5

<sup>\*\*\*\*</sup> Weight with 10 m cable

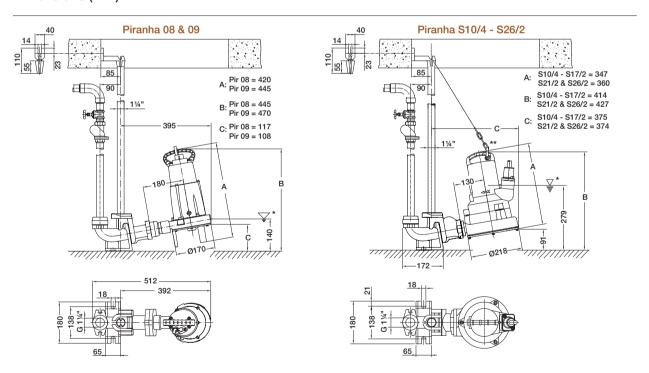
<sup>1</sup> Start and Run capacitor is not built-in to the pump and is required instead in the control panel to the following specification:

#### Performance curves



H = Total Head Q = Discharge Volume. Curves to ISO 9906 (60 Hz available on request). N.B. please use the ABSEL program to validate pump selection.

# Dimensions (mm)

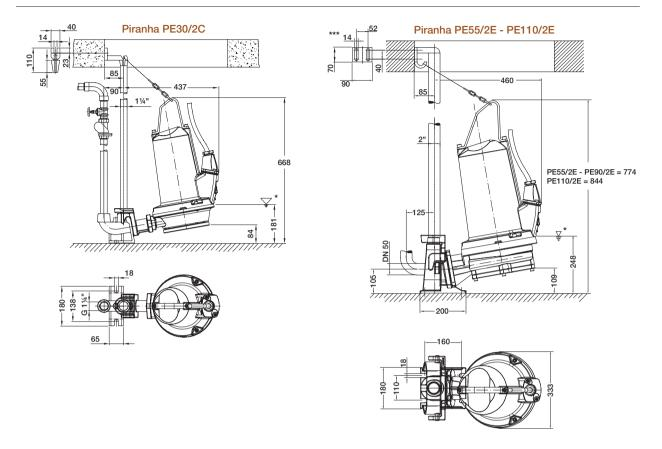


<sup>\*</sup> Lowest switch-off point for automatic operation. Minimum sump opening Ø 625 mm. Pedestal base secured using M10 masonry anchor bolts, drill hole size 14 mm.

**Piranha S10/4 - S26/2:** \*\* To allow the pump to be lowered and fixed correctly to the pedestal, the shackle must be fixed to the handle at the point furthest from the guide rail.

TECHNICAL DATASHEET 3

# Dimensions (mm)



<sup>\*</sup> Lowest switch-off point for automatic operation. Minimum sump opening Ø 625 mm. Pedestal base secured using M10 masonry anchor bolts, drill hole size 14 mm.

**Piranha PE55/2E - PE110/2E:** Discharge line connection with threaded flange DN 50/2" PN16. Discharge elbow supplied by customer.

 $^{\star\star\star}$  Hexagon head wood screw 10 x 70 DIN 571 and dowel size 12.

TECHNICAL DATASHEET

## Accessories

	Description	Size	Part no.	Piranha
Fixed installation with pedestal	Pedestal (cast iron EN-GJL-250) 90° cast bend	G 1¼" G 1¼" G 1¼"	62325007 62320674 62320676	08 & 09 S10/4 - S26/2 PE30/2C
	90° cast bend with built-in non-return valve	G 11/4" G 11/4"	62320536 62320538	S10/4 - S26/2 PE30/2C
	without bend	DN 50/G2"	62320660	PE55/2E - 110/2E
	Threaded Adaptor hexagon double nipple	G 11/4"	13770011	08 & 09
	Guide rail (galvanized steel)	1¼" x 1 m 1¼" x 2 m 1¼" x 3 m 1¼" x 4 m 1¼" x 5 m	31380007 31380008 31380009 31380010 31380011	08 - S26/2 PE30/2C
	Chain Kit (stainless steel) including shackle	3 m 4 m 6 m 7 m	310101236013 310101236014 310101236016 310101236017	08 - PE110/2E
Transportable applications	Threaded Flange Kit (EN-GJL-250) including discharge piece, gasket and bolts	G 1¼"	61180512	S10/4 - PE30/2C
	Ground Support Stand (St. 37) with fixing bolts		61900013 61900007	S10/4 - S26/2 PE30/2C - 110/2E
	Fixed Coupling (brass) GEKA with external thread	G 1¼"	15020003	S10/4 - PE30/2C
Horizontal (tank connection)	Pump with built-in flange on suction side	DN 150 / PN 16 to DIN 2633	On request	S10/4 - S26/2
	Head Support Kit with vibration damping		62665103 62665399 62665400	S10/4 - S26/2 PE30/2C PE55/2E - PE110/2E
General	Non-return Valve (EN-GJL-250) ball valve with internal thread	G 1½" G 1½" G 2"	61400525 61400526 61400527	08 - PE110/2E
	Shut-off Valve (brass) with internal thread	G 1½" G 1½" G 2"	14040005 14040006 14040007	08 - PE110/2E
	Leakage Relay Type ABS CA 461	110 - 230 VAC 18 - 36 VDC, SELV	16907010 16907011	08 - PE110/2E
	Temperature and Leakage Relay Type ABS CA 462	110 - 230 VAC 18 - 36 VDC, SELV	16907006 16907007	08 - PE110/2E

# sulzer.com

Piranha 08 - 110 50 Hz en 10.2023, Copyright © Sulzer Ltd 2023

This data sheet is a general product presentation. It does not provide a warranty or guarantee of any kind. Please contact us for a description of the warranties and guarantees offered with our products. Directions for use and safety will be given separately. All information herein is subject to change without notice.