

# Submersible grinder pumps type ABS Piranha



## Main industries and applications

Sulzer's range of submersible grinder pumps, type ABS Piranha, contain the most effective cutting system for use in pressure sewer systems. The Piranha pumps have proven themselves to be one of the market's best ongoing performers, having excellent total lifecycle costs from initial purchase through ongoing operation.



wastewater

The Piranha pumps provide a means of effective and economical wastewater transport utilizing small-diameter discharge pipes as opposed to larger diameter pipes required for gravity systems. These pumps are ideally suited for:

- Private residences and community subdivisions
- Municipal wastewater transport
- Commercial wastewater handling of domestic sewage in business parks, restaurants, hospitals, etc.
- Industrial wastewater handling of industrial areas, slaughter houses, food processing plants, paper mills, agricultural applications, etc.
- Hazardous locations requiring certification in accordance with ATEX (Ex II 2G Ex h db IIB T4 Gb); FM and CSA available as an option on most models



## The most effective cutting system

#### PE and S series

The Piranha PE and S series cutter system features a completely different concept in grinder pump design. The design consists of a lobed rotor cutting element attached to a centrifugal impeller working in tandem with a stationary cutting element fastened to a spiral-grooved bottom plate. The lobed rotor turns inside the stationary cutter designed with waveshaped castellations. The number of waves is one less than the number of lobes on the rotor. This causes an opening to be formed between the rotor and stationary cutter. The normal pumping action of the impeller causes water and solids to flow into the cutting elements and as the solids are sheared into small particles, they are pumped by the impeller into the discharge pipe. Should any of the finely cut particles try to wedge between the impeller and bottom plate, the outward threaded spiral grooves will move them to the



#### S series — high head version

discharge.

The Piranha S series high head cutter system features another unique concept in grinder pump design. The design consists of a two-blade, two-stage, primary cutting element attached to the first-stage centrifugal impeller working in tandem with a stationary cutting element fastened to an adjustable bottom plate. The two-blade rotor turns inside the stationary cutter designed with multiple, sharp-edged faces. The number of faces is uneven with the number of blades on the rotor, causing a constant shearing opening to be formed between the rotor and stationary cutter. The normal pumping action of the impeller causes water and solids to flow into the cutting elements, and as the solids are sheared into small particles, the second stage of the rotor shears the particles a second time to a very fine pulp and then pumped by the impeller into the discharge pipe. Should any of the finely cut particles try to wedge between the impeller and bottom plate, the intercepted slots will dislodge them and move them to the discharge.

## The right installation to fit any need

The Piranha grinder pumps can be installed in several configurations to fulfill virtually any customer requirements, including:

- Fixed installations with pedestal (guide rail assembly)
- Freestanding, transportable applications
- Installation in areas where large fluctuations in terrain elevation are present

### Piranha PE features and benefits

Sulzer's premium range of submersible grinder pumps, type ABS Piranha PE, are equipped with Premium Efficiency IE3 motors in accordance to IEC 60034-20.

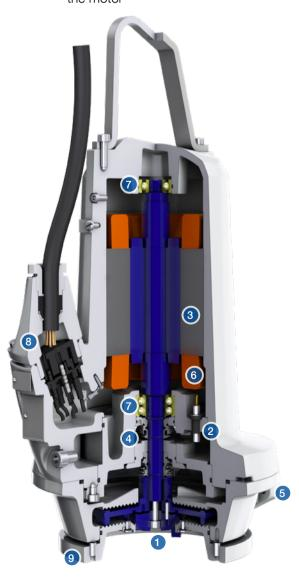
Sulzer was the first company in the world to offer Premium Efficiency IE3 submersible motors to achieve the perfect balance of reliability and energy consumption. Utilizing Premium Efficiency IE3 motors and the most effective cutting system, the Piranha grinder pumps are one of the best pumps on the market resulting in zero blockages and low life cycle costs, providing reliability and energy savings.

#### Piranha cutting system

 A spiral-grooved bottom plate and stationary cutting element, combined with a lobed rotor cutting element prior to the impeller provide optimum, blockage-free operation

#### 2 Seal leak detection system

 Advanced warning allows for repair of the pump seal prior to water entering the motor



## 3 Premium Efficiency motor (IE3) in accordance to IEC 60034-30

- Low life-cycle costs through energy savings
- Significant CO<sub>2</sub> footprint reduction
- Increased lifetime due to low winding temperature rise

#### 4 Double mechanical seals

- Silicon carbide/silicon carbide (SiC/SiC) provides maximum resistance from abrasives
- Seal protection system increases the longevity of the lower seal and reduces maintenance costs
- SiC/SiC is chemical resistant in wastewater and most other industrial applications

# 5 Small diameter discharges (DN32/1-1/4" threaded and DN50/2" flanged)

- Low installation costs
- Can be installed in areas where the laying of conventional sewer pipes would not be physically possible

#### 6 Temperature monitoring

 Thermal sensors are embedded in the stator windings and can be used to shut the pump off in case of overheating and automatically switch back on once cooled

#### Bearings

 The stainless steel motor shaft is supported by lubricated-for-life, heavy-duty, ball bearings

#### 8 Cable plug

 To facilitate the quick and easy changing or repair of the power cable, the connection between the cable and motor is by means of an integrated 10-pole, quick disconnect, terminal block

#### 9 Adjustable bottom plate

 To counter the effects of wearing and to maintain efficiency, the optimum clearance between the bottom plate and the impeller can easily be restored

#### Explosion proof

• ATEX (Ex II 2G Ex h db IIB T4 Gb), FM (Class 1, Div. 1, Groups C&D), and CSA standards available

## Piranha S features and benefits

Sulzer's standard range of submersible grinder pumps, type ABS Piranha S, are equipped with water-tight, fully encapsulated, flood-proof motors. The pump and motor section form a compact unit, providing an economical, yet robust solution without compromising on the reliable design.

#### 1 Piranha cutting system

- A spiral-grooved bottom plate and hardened stainless steel stationary cutting element, combined with a hardened stainless steel lobed rotor cutting element prior to the impeller provide optimum, blockage-free operation
- The high head version has a reversible cutting element, combined with a two-stage, hardened stainless steel lobed rotor cutting element prior to the impeller

#### 2 Seal leak detection system\*

 Advanced warning allows for repair of the pump seal prior to water entering the motor

#### 3 Shaft sealing

- High quality silicon carbide (SiC/SiC) mechanical seal
- Motor-side sealing provided by an oil lubricated lip seal arrangement

#### 4 Small diameter discharge

- Low installation costs
- Can be installed in areas where the laying of conventional sewer pipes would not be physically possible

#### 5 Explosion proof (optional)

 In accordance with FM (Class 1, Div. 1, Groups C&D) and CSA

#### 6 Bearings

• The stainless steel motor shaft is supported by lubricated-for-life, heavy-duty, ball bearings

#### 7 Temperature monitoring

 Thermal sensors are embedded in the stator windings and can be used to shut the pump off in case of overheating and automatically switch back on once cooled

#### 8 Adjustable bottom plate

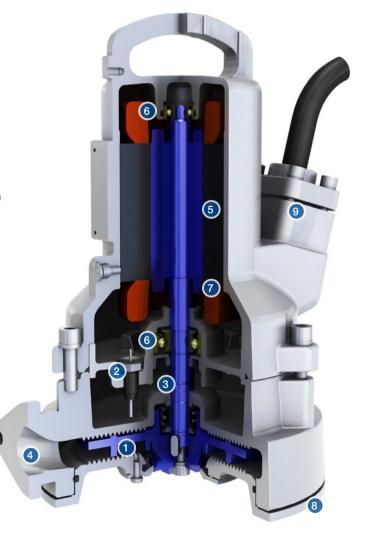
• To counter the effects of wearing and to maintain efficiency, the optimum clearance between the bottom plate and the impeller can easily be restored

#### 9 Cable plug (non-EX/FM models)\*

 To facilitate the quick and easy changing or repair of the power cable, the connection between the cable and motor is by means of an integrated pin-style, Easy-Fit terminal block

#### Built-in capacitor\*\*

• Does not require a control box



<sup>\*\*</sup> Piranha 08 and 09 only

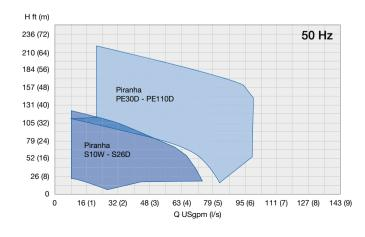
# Materials

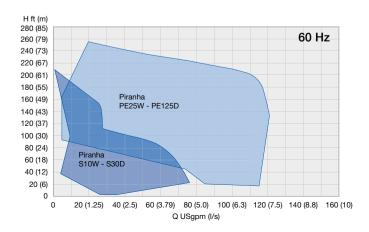
Pump part	Material	
Motor housing, volute, impeller, bottom plate	Cast iron EN-GJL-250 (ASTM A-48, Class 35B)	
Rotor shaft	Stainless steel 1.4021 (AISI 420)	
Fasteners	Stainless steel 1.4401 (AISI 316)	
Mechanical seal	Silicon carbide	
Rotating and stationary cutters	Stainless steel 1.4528 (AISI 440B+Co), 58-62 HRC	


# Operating data

	50 Hz	60 Hz
Pump sizes	32 to 50 mm	1¼ to 2 in. 32 to 50 mm
Capacities	up to 6 l/s	up to 122 USgpm up to 8 l/s
Heads	up to 71 m	up to 265 ft. up to 81 m
Pressures	up to 7 bar	up to 116 psi up to 8 bar
Temperatures	40°C 60°C (short term)	104°F / 40°C 140°F / 60°C (short term)

# Performance ranges







# A global specialist at your doorstep

Sulzer serves clients worldwide through a network of over 180 production and service sites and has a strong footprint in emerging markets.





#### www.sulzer.com