

Light Wastewater Pump Type ABS MF 154 - 804

Compact submersible pumps with large solids passage for the reliable and effective dewatering of buildings and sites.

Applications

MF submersible pumps have been designed to cover a wide range of internal and external dewatering applications.

- Filling and emptying of containers to the drainage of flooded cellars and removal of rainwater.
- Suitable for use in septic tanks and pumping effluent from locations below the backwash level in accordance with EN 12056
- For locations such as building sites, the MF 354, MF 504 & MF 804 are available in a VO version, featuring a protective screen, elbow and hose coupling.
- The vortex hydraulics are particularly suitable for the pumping of fluids containing gaseous or abrasive particles.
- The compact shape of the MF, fittings for easy mounting, and small sump requirements ensure a quick and cost-effective installation of the pump.
- Maximum allowable temperature is 40 °C, or short term up to 60 °C (max. 5 minutes).

Construction

The water-tight, fully flood-proof cast iron motor and the hydraulics section comprise a compact, robust, unit construction.

Motor

Three-phase 400 V and single-phase 220-240 V, 50 Hz, 2-pole (2900 r/min) motors. Insulation class F; protection type IP68.

Bearings

The stainless steel motor shaft is supported in lubricated-for-life ball bearings.

Shaft sealing

Between motor and hydraulic section by means of a high quality mechanical seal of carbon / silicon carbide on MF 154-404 and silicon carbide on MF 504-804. Seal at motor side is an oil-lubricated lip seal. Both are independent of direction of rotation and resistant to temperature shock.

Temperature monitoring

Thermal sensors in the stator to switch off the pump in the case of overheating and switch on automatically after cooling down.



Hydraulic section with vortex impeller

Free solids passage 20 mm (MF 154), 30 mm (MF 324 & 334), 40 mm (MF 354, 404, 504, 804) and 60 mm (MF 565 & 665).

Features

- Simple, cost-effective, pump installation.
- Vortex hydraulics for blockage-free pumping in critical applications.
- Free-standing on legs or pedestal mounted.
- Discharge connections G 1¼"-G 2" internal thread and DN 65 flange.
- Mechanical and lip seals on rotor shaft.
- Thermal sensors to protect motor against overheating.
- KS versions are supplied with float switch for automatic level control.
- EasyFit plug-in cable connection.
- Single-phase fitted with Schuko plug; three-phase with CEE plug.

Materials

Description	Material
Upper lid	Stainless steel 1.4301 (AISI 304)
Motor housing	Cast iron EN-GJL-250
Rotor shaft	Stainless steel 1.4021 (AISI 420)
Volute	Cast iron EN-GJL-250
Impeller	Polyamide
Cable	Neoprene
Fasteners	Stainless steel 1.4401 (AISI 316)

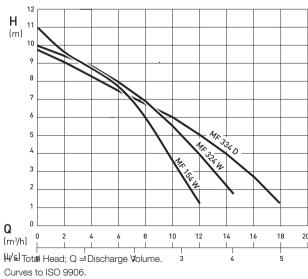
1

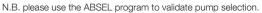
Technical Data

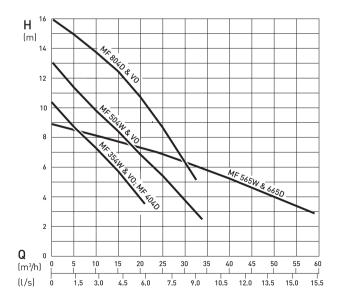
MF	154 W	324 W	334 D	354 W	404 D	504 W
Discharge connection*	G 1½"-1¼"	G 1½"-1¼"	G 1½"-1¼"	G 2"	G 2"	G 2"
Motor power [kW]** P1 P2	0.65 0.42	0.83 0.54	0.83 0.56	1.10 0.70	1.41 0.80	2.05 1.45
Speed [r/min]	2900	2900	2900	2900	2900	2900
Rated voltage [V]	220-240 1~	220-240 1~	400 3~	220-240 1~	400 3~	220-240 1~
Rated current [A]	2.8	3.6	1.4	4.8	2.0	9.0
Cable type [H07RN8-F]	3G1.0	3G1.0	4G1.0	3G1.0	4G1.0	3G1.0
Cable length [m]***	3, 10, 20, 30	3, 10, 20, 30	3, 10, 20, 30	3, 10, 20, 30	3, 10, 20, 30	3, 10, 20, 30
Weight [kg]	8.5	8.5	8.9	14.0	14.0	17.0
Solids size [mm]	20	30	30	40	40	40
MF	565 W	665 D	804 D	VO 354 W	VO 504 W	VO 804 D
Discharge connection*	DN 65	DN 65	G 2"	G 2"- C	G 2"- C	G 2"- C
Motor power [kW]** P1 P2	2.6 1.8	2.6 2.0	2.40 1.80	1.10 0.70	2.05 1.45	2.40 1.80
Speed [r/min]	2900	2900	2900	2900	2900	2900
Rated voltage [V]	220-240 1~	400 3~	400 3~	220-240 1~	220-240 1~	400 3~
Rated current [A]	11.6	4.6	4.1	4.8	9.0	4.1
Cable type [H07RN8-F]	3G1.0	4G1.0	4G1.0	3G1.0	3G1.0	4G1.0
Cable length [m]***	3, 10, 20, 30	3, 10, 20, 30	3, 10, 20, 30	10, 20, 30	10, 20, 30	10, 20, 30
Weight [kg]	24.0	24.0	20.0	15.2	18.2	21.2

^{*} MF 154-504 and 804: internal threaded (154-334 with 1½" to 1¼" adaptor; MF VO with STORZ-C hose coupling on elbow). MF 565 W and 665 D: flange.

Performance curves



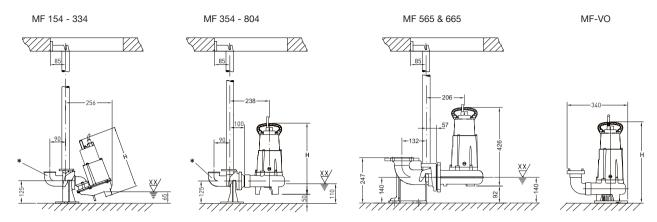




^{**} P1 = Power taken from mains. P2 = Power at motor shaft

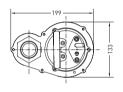
^{*** 3} m only with KS pump. Not available on VO; according to VDE regulations submersible pumps for use externally must have a fixed cable connection with a length of at least 10 m. Regulations vary by country.

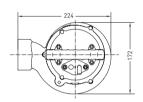
Dimensions (mm)

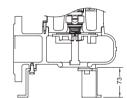


XX/= Lowest switch off level. Minimum switch on level is at least 100 mm higher.

* Elbow to be supplied by customer.







MF 565 and	665 with	support legs

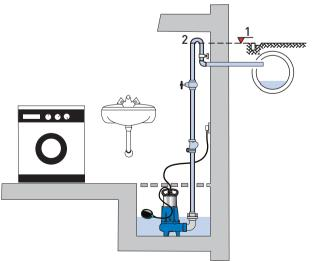
MF	Н
154	333
324 & 334	350
354 & 404	372
504	425
804	450
354-VO	377
504-VO	430
804-VO	455

Installation

Attention to the backwash level is of vital importance for effective dewatering. All outflow points located below the backwash level must be protected against back flow according to EN 12056 standard.

EasyFit cable connector

Plug-in cable connection for simple replacement of damaged cable without disassembling the pump.



- Backwash level
- 2. Baskwash loop with base above the backwash level



Accessories

	Description	Size	Part No	MF
	Pedestal (cast iron EN-GJL-250)	G 1¼" / G 2"	62325012	154 - 334
	vertical discharge, without bend			
	horizontal discharge, without bend	G 1¼" / G 2"	62325001	324 & 334
	horizontal discharge, without bend	G 2" / G 2"	62320560	354 - 804
	90° cast bend	DN 65	62320673	565 & 665
	Bracket Kit vertical discharge	G 1¼" / G 2"	62325014	154 - 334
ixed installation		1¼" x 1 m	31380007	154 - 804
		1¼" x 2 m	31380008	154 - 804
	Guide Rail (galvanized steel)	1¼" x 3 m	31380009	154 - 804
	General Genera	1¼" x 4 m	31380010	154 - 804
		1¼" x 5 m	31380011	154 - 804
		3 m	310101236013	154 - 804
	Chain Kit (stainless steel)	4 m	310101236014	154 - 804
	including shackle	6 m	310101236016	154 - 804
		7 m	310101236017	154 - 804
Transportable	Coupling Spanners (two required)	A-B-C	15010020	VO
	Support Legs Kit		61405015	565 & 665
	Plug-in Alarm Kit	with KS float		
	Acoustic alarm with signalling unit for connection to 230		10005001	454 004
Electrical	V (Schuko) socket. Acoustic alarm signal, potential-free	switch	16025001	154 - 804
fixed installation)	NO (Normally Opened) contact (I max 12 A / V max 250	with NSM05	16025003	154 - 804
,	Optional rechargeable accumulators for mains- independent alarm signal.	"broken finger" with humidistat	16025004	154 - 804
	NC-AKKU		12820018	154 - 804
	9 V rechargeable battery for mains-independent alarm		12020010	154 - 604
	Control Panel Type ABS CP			
	for duplex pumping stations in corrosionresistant			
	plastic housing with automatic change of the operating			
	sequence, acoustic alarm and potential-free fault signal			
	plus float switches.			
	Contact Sulzer for details.			
	-	Single phase:		VO 354, 504
	Automatic Level Control	KS-Z 10	00830423	804
transportable)	with socket into which pump can be plugged without the	Three phase (up	00830257	VO 354, 504
	need to do any wiring (for DIN plugs only)	to 16 A)	00000237	804
0	Non-return Valve (synthetic)	G 1¼"	61405030	154 - 334
General	flap valve with internal thread	G 1½" / G 2"	61405032	154 - 804
		G 1¼"	61400525	154 - 334
	Non-return Valve (EN-GJL-250)	G 1½"	61400526	154 - 334
	ball valve with internal thread	G 2"	61400527	354 - 804
		G 2½"	61400543	565 & 665
		G 1¼"	14040005	154 - 334
	Cata Value (broos)	G 1/4		
	Gate Valve (brass) with internal thread	G 1½"	14040006	154 - 334

sulzer.com

ABS MF 154-804 EN 02.2025, Copyright © Sulzer Ltd 2025

This document does not provide a warranty or guarantee of any kind. Please contact us for a description of the warranties and guarantees offered with our products. Directions for use and safety will be given separately. All information herein is subject to change without notice.