Submersible Mixer Type ABS RW 200 and 280

Compact submersible mixer for flushing and cleaning of pump sumps.

Applications

The compact submersible mixers of the RW 200 / RW 280 series are designed for mixing applications in pump sumps, i.e. the prevention of sedimentation deposits and floating scum. They have a maximum continuous running time of one hour, and up to a total of eight hours in every twenty four.

The RW 200 / 280 series can be installed regardless of the tank shape and is suitable for the cleaning of pump sumps up to Ø 5 m or 24 m². Depending on the intensity of mixing required, one or more mixers may be installed.

The optimum flow direction for a particular application can be achieved quite simply by adjusting the mixer position horizontally or vertically (\pm 30°) on the mounting bracket.

Horizontal adjustment is not possible in a guide rail installation. In a hanging installation, swivelling in the horizontal plane is facilitated by the conical threaded pipe connection.

The coupling bracket, adjusting plate, and 10 m cable with free cable ends, are supplied as standard.

For optimum selection in general mixing applications the following information is required:

- Application
- Tank / sump dimensions
- · Medium to be mixed
- · Viscosity and specific weight of medium
- Temperature, dry matter content etc.

Construction

- Water-pressure-tight encapsulated modular motor with cast iron housing, oil chamber and propeller, form a compact, robust, unit construction.
- 3-phase, 4-pole motor, 1 450 minimum r/min, insulation class F, protection class IP68.
- Rotor shaft supported in lubricated-for-life ball bearings.
- Tandem shaft sealing with lip seal and silicon carbide mechanical seal as standard. Option of viton mechanical seal.
- Patented solids deflection ring protects the mechanical seal from damage by ingress of solid or fibrous matter.
- Blockage-free, cast iron, 2-blade propeller.
- Thermal sensors in the stator give a warning and switch off the unit if excessive temperatures are reached in the motor.
- Maximum allowable temperature of the medium is 40 °C.

Materials

Description	Material
Motor housing	Cast iron EN-GJL-250
Motor shaft	Stainless steel 1.4021 (AISI 420)
Oil chamber	Cast iron EN-GJL-250
Propeller	Cast iron EN-GJL-250
Fasteners	Stainless steel 1.4401 (AISI 316)

SUIZER

Features

- · Easy installation
- Small space requirements
- · Adjustable bracket allows direction to be altered
- Guide rail mounting option
- Cast iron housing
- Wear-resisting propeller
- High power reserves
- Patented solids deflection ring
- Modular motor
- Available as standard or explosion-proof

Identification code: e.g. RW 2022 13/4 Ex Hydraulics:

- RW............Mixer series
- 20Propeller diameter (cm) nominal
- 2Propeller type
- 2Hydraulic number

Motor:

- 13 Motor power P₂ kW x 10
- 4 Number of poles
- Ex Motor version (EX only on request)

Accessories

Description		Part no.
Mounting brackets	wall or floor	62995000
	wall (extended)	62990006
	pipe G 11/2"	62990007
	guide rail 60 x 60 mm open	61265048
	guide rail 60 x 60 mm closed	61265049
	guide rail 50 x 50 mm open	61265050
	guide rail 50 x 50 mm closed	61265051
Concrete base		62990008



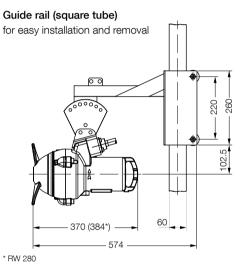
50 Hz

Technical Data

RW	2022	2822
Motor	S13/4	S25/4
Propeller diameter [mm]	185	280
Propeller angle	16°	16°
Speed [r/min]	1 450	1 450
Motor power [kW]*	$P_1 = 1.9$ $P_2 = 1.3$	$P_1 = 3.3$ $P_2 = 2.5$
Rated voltage [V]	230 3~, 400 3~	230 3~, 400 3~
Rated current [A]: 230 V 400 V	6.3 3.6	10.1 5.8
Cable type [TL90 07RN-F]	4G1.5 + 3x0.5	4G1.5 + 3x0.5
Cable length [m]	10, 20, 30, 40, 50	10, 20, 30, 40, 50
Weight [kg]	26.0	32.0

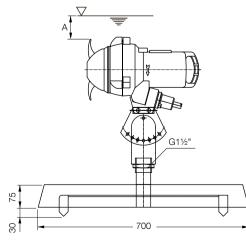
* $P_1 =$ Power taken from mains. $P_2 =$ Power at motor shaft.

Dimensions (mm)



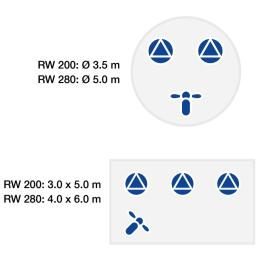
Floor mounted

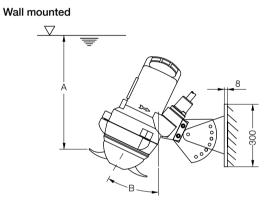
on moveable concrete base



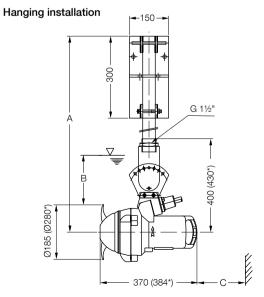


Maximum Tank Sizes









A = max. 2 m **B** = min. 400 mm **C** = min. 450 mm * RW 280

www.sulzer.com

en (30.06.2021), Copyright © Sulzer Ltd 2021

This document does not provide a warranty or guarantee of any kind. Please contact us for a description of the warranties and guarantees offered with our products. Directions for use and safety will be given separately. All information herein is subject to change without notice.