

Environmental Product Declaration - EPD

Environmental and economic life cycle performance including climate-related data

BNO Pump

The pump characterised in this EPD is inherently configurable. Configuration and efficiency depends on customer specification. The data given below are illustrative and only valid for the defined parameters (see chapter "Life cycle - coverage, assumptions, and exclusions").

Main applications:

Typically used as a slop pump. In the case of plant failure or plant revision, all types of water, oil & hydro carbon leakages and other hazardous waste are collected in the slop tank.

Type:

Overhung, horizontal, centreline mounted, single stage, radially split process pump. Pump configured according to customer requirements.

Rated power:

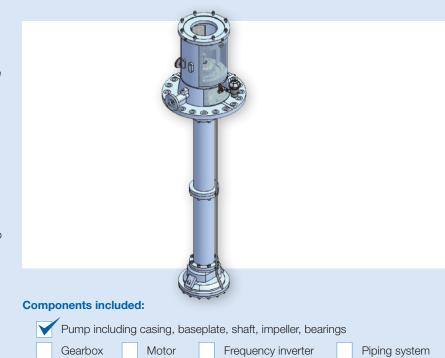
17 kW

Manufacturer:

Sulzer Pumps, Germany

CPC classification:

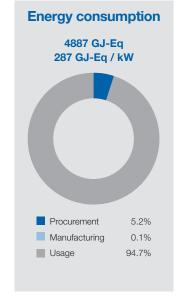
4322



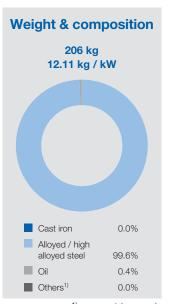
Key economic and environmental advantages

- High reliability
- Designed to pump clean or slightly polluted, hot or cold, viscous and easily evaporating liquids, particularly condensate and slop
- Applied for processes where low NPSH is required
- Comprehensive training and professional service enable customers to operate the pump more reliably
- · Retrofit service to re-establish the best efficiency point if operating conditions change
- Common API 610 materials are well suited for recycling.

Key economic and environmental indicators over life cycle of 20 years







Electricity mix considered for usage: USA



Functional unit

The functional unit defined as 1 kW hydraulic power of the pump at best efficiency point.

Composition of the product

Material	kg	%1)	kg / kW ²⁾
Steel	205	99.6%	12.06
Oil	1	0.4%	0.05
Other	0	0%	0.00
Total	206	100%	12.11

1) By weight. 2) Rated power.

The pump consists of 99.6% Steel.

The indicated quantity of oil refers to the initial fill of the pump, the oil is replaced every second year after installation.

Remaining components such as paints and seals amount to less than 0.1% of the total weight and have as such been omitted.

Material consumption during life-cycle per pump¹⁾ (material balance sheet)

Non-renewable resources	Procure	ment ²⁾	Manufacturii	ng at Sulzer	Usage / end of life		
	kg	kg / kW	kg	kg / kW	kg	kg / kW	
Steel (alloyed), casting							
for pump	780	45.88	7503)	44.123)	750	44.12	
for spare parts	30	1.76	30	1.76	30	1.76	
Oil	3	0.18	3	0.18	3	0.18	
Waste production (total)	n.a.	n.a.	1 340	78.82	780	45.88	
Hazardous waste	n.a.	n.a.	100	5.88	0	0.00	
Municipal waste	n.a.	n.a.	140	8.24	n.a.	n.a.	
Recycling (total)	n.a.	n.a.	1 090	64.12	780	45.88	
metals (pump)	n.a.	n.a.	30	1.76	750	44.12	
metals (spare parts)	n.a.	n.a.	0	0.000	30	1.76	
others	n.a.	n.a.	1 060	62.35	n.a.	n.a.	
Renewable resources	kg	kg / kW	kg	kg / kW	kg	kg/kW	
Wood (packaging)	20	1.18	20	1.18	20	20	
Water consumption 4)	n.a.	n.a.	24 100	1417.6	n.a.	n.a.	

n.a.: not available, values per kW related to 17 kW rated power.

Primary energy consumption during life cycle (primarily from usage / end of life)

	Procure	ement ²⁾	Manufacturing at Sulzer		Usage / end of life ³⁾		Total	
	GJ-Eq	GJ-Eq/kW	GJ-Eq	GJ-Eq/kW	GJ-Eq	GJ-Eq/kW	GJ-Eq	GJ-Eq/kW
Electricity	99.7	5.863	O ₆)	O ₆)	3 565	210	3 665	216
Gases 1)	8.6	0.5031	O6)	O6)	0	0	8.6	0.5031
Fuel oils	21.2	1.248	06)	O ₆)	0	0	21.2	1.248
Fuels	0	0.000	0	0	0	0	0.0	n.a.
District heating 8)	0	0.000	0	0	0	0	0.0	n.a.
Materials	59	3.45	0	0	0	0	59	3.45
Transports	82.3	4.842	4.2	0.2471	1073	63.14	1 160	68.233
Disposal, waste water 7)	n.a.	n.a.	0.3	0.01490	-277)	-1.559	-269)	-1.544
Non-renewable energy sources 5)	258	15.194	4.4	0.2572	4 461	262	4 724	278
Total renewable energies ^{4) 5)}	12	0.722	0.1	0.00453	151	9	163	10
Total energy sources 5)	271	15.915	4.5	0.2620	4 612	271	4 887	287

¹⁾ Natural gas, butane, propane. 2) Including transportation to Sulzer. 3) Including transportation to customer. 4) Hydro power, solar power, wind power, biomass. 5) Including waste and waste water treatment. 6) Fully allocated to procurement. 7) Including credit from recycling of pump at end of life-time. 8) Imported as heat. 9) See Life Cycle section of this EPD for more information.

Eq: equivalents, kW related to 17 kW rated power.

The USA is a representative market for this product; hence the USA national energy mix has been applied.

¹⁾ Material resources related to supply of energy to site are not considered.

²⁾ Covers all resources procured during the life cycle by Sulzer, including the oil used to operate the pump.

³⁾ Machining during the manufacturing produces recyclable waste of around 4% by mass of the metals bought in.

⁴⁾ In manufacturing: used for testing purposes.



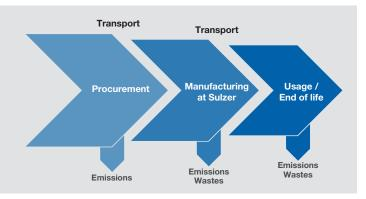
Emissions during life cycle (primarily from usage / end of life)

	Procurement		Manufacturi	ufacturing at Sulzer		Usage / end of life 1)		Total	
	t	kg / kW	t	kg / kW	t	kg / kW	t	kg / kW	
Greenhouse Gas Potential (CO ₂ -equivalents)	13.9	820.05	0.39	23.004	276	16 223	290	17 066	
Acidification potential (SOx-equivalents - AP)	0.6	34.833	0.010	0.616	5	323	6	358	
Photosmog potential (ethylene equivalents)	0.001	0.057	0	0	0	1.81	0	1.87	
Ozone depleting potential (CFC11-equivalents)	0	0	n.a. ²⁾	n.a. ²⁾	0	0	0	0	
Biological Oxygen Demand (O ₂ -equivalents)	0.03	1.773	n.a. ³⁾	n.a. ³⁾	0.2	12.1	0.2	13.9	

n.a.: not available, kW related to 17 kW rated power. 1) Emissions are dominated by emissions in usage from electricity consumption.

Life-cycle - coverage, assumptions, and exclusions

System boundary: The EPD covers all relevant environmental aspects in relation to the life cycle phase diagram below.



The construction of buildings, production machinery and transport infrastructure are all excluded.

Manufacturing and usage of the motor, frequency inverter, and the piping used to operate the pump are excluded from the functional unit.

Procurement includes the extraction of raw materials and production of semi-finished products, consumables, and energy by suppliers. Production data were converted into environmental effects via factors from the Ecolnvent Database; based on the component parts for this product as assembled by Sulzer.

The consideration of externally sourced parts has been limited to the casing, baseplate, shaft, impeller and bearings; which together account for over 99% of the product weight.

Due to low masses or rates of usage, small components such as solvents, varnishes and plastics (for e.g. seals) have not been included.

Manufacturing at Sulzer covers all product manufacturing activities undertaken at the manufacturing site including engineering, welding, grinding, machining, painting and assembly. Data used are drawn from the yearly Sulzer SEED data collection which includes energy (e.g. electricity, natural gas, butane, propane, fuel oils, district heating, coal and coke etc.) water consumptions and waste water, emissions to air and waste production. The energy used includes both manufacturing and on-site office activities. The emissions to air from the use of paints and solvents are included, however related consumption of the varnishes and paints are excluded. The environmental burden from waste and wastewater treatment has been calculated using factors from the Ecolnvent Database.

The pump is assembled in Germany and the German emissions factor for the electricity generating mix has been applied.

The packaging of the pump for transport to the customer is a wooden crate, which has been included.

Usage/End of Life includes the usage and servicing of the product. It also includes the production and disposal of spare parts and of oil.

The motor and frequency inverter are not part of the system. The electricity consumption of the pump has therefore been calculated assuming an efficiency of 100% for both.

The pump is used in the USA, the USA electricity mix was assumed.

4% of the total weight of the pump is typically replaced during the lifetime and includes bearings, seals, impeller, and wearing rings.

For recycling purposes, a credit of 50% of the initial materials burden to produce the pump has been assumed. This conservative assumption was based on the fact that the use of recycled steel saves between 47% and 65% of energy compared to virgin steel (Volkshausen 2003; Wuppertal-Institut 2008).

Spent oil is disposed as hazardous waste and incinerated accordingly; its environmental effects have been calculated based on factors from the Ecolnvent Database.

Transportation to Sulzer (depending on the location of the supplier, variously by truck, train, ship or airplane) is included in the procurement phase. Transportation to the customer following the manufacturing phase is by truck and ship, and transportation for service activities in usage is by van for service at the customer site, or by truck if the pump is serviced at Sulzer's site. Transportation of the dismantled pump at the end of its working life is not considered.

Allocation: For manufacturing, data collected on the annual consumption of energy and water, emissions to air, waste water and waste production (from SEED) have been divided by the total number of pumps produced by the site to estimate the resource consumption per pump. For procurement and usage all resources, emissions, and wastes have been fully allocated to the pump.

Referenced period for underlying data: Data taken from the Sulzer SEED database and Ecolnvent v.2 database, 2010.

²⁾ Ozone depleting substances are not in use at the manufacturing site. 3) No related substances used in production.



Applied load levels of pump during life cycle

The applied load levels are summarized in the table below. Based on expected usage characteristics advised by customers, the pump is expected to be operated at full load throughout its life.

	Duration of phase	Operating hours per year	Efficiency η	Effective Rating
Phases of load level	years	hours / year	%	kW
Phase 1: full load	10	1 095	25%	17
Phase 2: middle load	5	913	23%	13
Phase 3: low load	5	730	20%	9

Glossary

Life cycle assessment, LCA is a management tool for appraising and quantifying the total environment impact of products or activities during the entire life cycle.

Life cycle costs are based on LCAs and cover the total costs of a product during the entire life cycle from the extraction of resources to the disposal of the product.

A **Functional Unit** is a concept that is used to compare the life cycle costs of different products on a like-for-like basis.

CPC (Central Product Classification) is a UN-based scheme for statistical division of product categories and service types.

Ecolnvent Database contains international industrial life cycle inventory data.

Acidification occurs through deposition of soluble sulphur and nitrogen compounds from agricultural and combustion processes. Acidification can be harmful to sensitive ecosystems.

Eutrophication is the often anthropogenic enrichment of bodies of water by nitrates and phosphates. This increases the growth of aquatic plants that deoxygenate water and outcompete other aquatic life.

Global warming potential, GWP is the potency of 1 kg of a gas as a radiative forcing agent relative to an emission of 1 kg of carbon dioxide over 100 years.

Ozone depletion potential, ODPs are calculated as the change that would result from the emission of 1 kg of a substance compared to that from the emission of 1 kg of CFC-11 (trichlorofluoromethane).

Photochemical ozone creation potential, POCP refers to the change in of ground level ozone concentration potentially caused by the emission of 1 kg of a gas compared to that from the emission of 1 kg of ethene.

SEED is the database that Sulzer uses to collect, validate, and report on social, economic, and ecological data.

Sulzer Pumps

Sulzer Pumps is a world leader in reliable products and innovative pumping solutions. The global net-work of modern manufacturing and packaging facilities together with sales offices, service centres and representatives located close to major markets provide fast responses to customer needs.

Sulzer Pumps has a long history of providing innovative pumping solutions to business partners in the following industries: Oil and Gas, Hydrocarbon Processing, Pulp and Paper, Power Generation, General Industry, Chemical Process Industry, Water and Wastewater

All manufacturing sites operate business man-agements systems certified to ISO 9001, ISO 14001, and OHSAS 18001.

Sustainability program of Sulzer

Sustainability is a key factor for the success of Sulzer. The company is committed to creating long-term economic value, while proactively assuming its social and environmental responsibility. Sulzer continuously assesses its sustainability activities. Extensive programs have been initiated to meet the expectations of Sulzer's stakeholders.

Applied standards and limitations

The document was prepared based on the EPD General Program Instructions, the PCR for pumps for liquids, liquid elevators and mixers (4322), and the ISO 14025:2010 standard. Environmental product declarations from different programs with different product category rules may not be comparable.

Verification

The EPD has been externally verified by Atkins Ltd, United Kingdom. The verification was under-taken in two sections; a review of the relevant documentation followed by a review of underlying data using a combination of a desk based review, a site visit and information exchange with Sulzer. This EPD has been verified against the updated PCR for Pumps for Liquids; Liquid Elevators and Mixers (CPC Class 4322), valid until 22-02-2016.

References

Environmental labels and declarations – Type III environmental declarations – Principles, EN ISO 14025:2010, Berlin 2010 Product Category Rule (PCR), CPC Class 4322, Pumps for Liquids; Liquid Elevators and Mixers, PCR 2011:22, Version 1.0, 2011-12-05

Swiss Centre for Life Cycle Inventories, EcoInvent Database 2.1, St. Gallen, 2009

The International EPD Cooperation, EPD General Instructions for Environmental Product Declaration, EPD Version 1.0; 2008-02-29.

Volkshausen, W. (2003): Methodische Beschreibung und Bewertung der umweltgerechten Gestaltung von Stahlwerkstoffen und Stahlerzeugnissen, Dissertation, TU Freiberg

Wuppertal Institut für Klima, Umwelt Energie GmbH (2008): Stahl – ein Werkstoff mit

Innovationspotenzial, Ergebnisse des "Zukunftsdialogs Rohstoffproduktivität und Ressourcenschonung", June 2008

Further information about products of Sulzer Pumps can be found at www.sulzerpumps.com/products

This and other EPDs are available online at:

www.sulzer.com/sustainability.

Further information about Sulzer: www.sulzer.com

Further information about the Sulzer sustainability program: www.sulzer.com/sustainability

Disclaimer

The EPD has been prepared to the best of Sulzer Ltd's knowledge. However, the data, figures and results are shown for illustration purposes only and Sulzer Ltd cannot assume any liability as to the quality of such data, figures and results. Any warranty or representation, whether express or implied, shall be excluded.

The EPD is published by Sulzer Ltd, Corporate QESH, 8401 Winterthur, Switzerland, © July 02, 2012. For questions and feedback please contact sustainability@sulzer.com.

This EPD is valid until: 22-02-2016

Date: 22-02-2013 **Version:** 0.1