SULZER

Q1 2021 order intake

Greg Poux-Guillaume, CEO | Jill Lee, CFO | April 29, 2021





The safe harbor statement under the US private securities litigation reform act 1995

This presentation may contain forward-looking statements, including but not limited to, projections of financial developments, market activities or future performance of products and solutions, containing risks and uncertainties. These forward-looking statements are subject to change based on known or unknown risks and various other factors, which could cause the actual results or performance to differ materially from the statements made herein.





Q1 2021 highlights

Orders: Q1 above expectations at 874m

- Sequentially +9.2% (+7.1% org.¹) vs. Q4 '20 (trough in Q3 '20)
- YoY –9.6% (–12.1% organic) vs. record (highest in 5 years!) Q1 2020
- March highest order month in over a year
- Pumps: +2.0% org. QoQ, Water largest segment (40% of orders)
- Service: +10.4% org. QoQ despite continuing access restrictions
- Chemtech: +7.0% org. QoQ on jump in Renewables, China
- Applicators: +12.6% org. QoQ, already above pre-pandemic level (+1.7% YoY)

Other KPIs: Q1 strong across the board

- Sales +7% organic YoY, book-to-bill 1.08
- Operational Profit, Profitability and FCF significantly above last year, for all 4 divisions
- All announced cost measures ahead of schedule



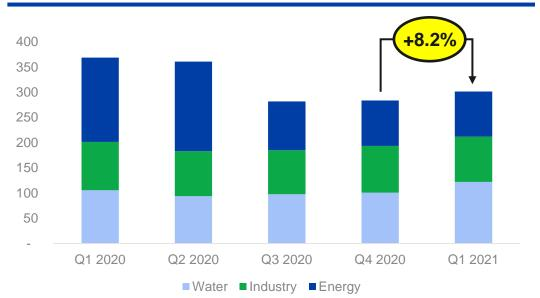
Pumps Equipment

Water largest segment with 40% of division orders

Order intake (in CHF millions)

Q1 21	Q1 20	YOY	adj.¹	org. ²
302	382	-21.0%	-19.2%	-23.4%

Quarterly order intake (in CHF millions)³



- Orders +2.0% org. QoQ⁴ (+8.2% incl. Nordic Water) in line with expectations. Acceleration expected in H2
- Order mix: Water 40%, Industry 30%, Energy 30%
- Water up 5% org. QoQ (+22% incl. Nordic Water)
- Industry –1% org. QoQ
- Energy up 2% org. QoQ, GM% successfully defended through cost actions and selectivity. Primed for rebound
- Restructuring progressing well = improving profit margin

[.] Adjusted for currency effects

Organic: adjusted for currency and acquisition effects

in current FX

^{4.} QoQ: Q1 2021 compared to Q4 2020, org. QoQ: adjusted for acquisition impact



Rotating Equipment Services

Pick up in H1 to accelerate in H2

Order intake (in CHF millions)

Q1 21	Q1 20	YOY	adj. ¹	org. ²
275	332	-17.0%	-13.4%	-13.4%

Quarterly order intake (in CHF millions)³



- Orders up 10.4% org. QoQ⁴ despite continued customer site access restrictions and winter storm Uri in the US
- H1 expected above H2 '20 on maintenance services
- Growth acceleration expected in H2 '21 as customers start to consider longer term investments (upgrades, retrofits)

[.] Adjusted for currency effects

Organic: adjusted for currency and acquisition effects

in current F)

^{4.} QoQ: Q1 2021 compared to Q4 2020, org. QoQ: adjusted for acquisition impact



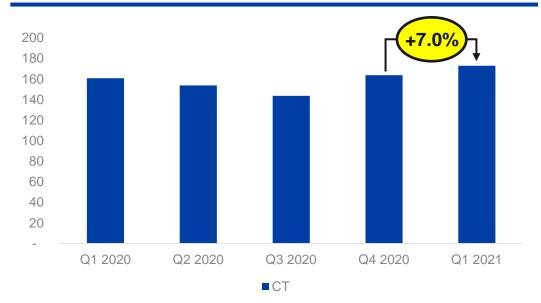
Chemtech

Renewable Technologies and China driving growth

Order intake (in CHF millions)

Q1 21	Q1 20	YOY	adj. ¹	org. ²
173	166	4.1%	6.5%	6.5%

Quarterly order intake (in CHF millions)³



- Orders up 7.0% org. QoQ⁴
- Renewables (biopolymers) strong start to year
- APAC significantly up YoY and QoQ on sustained China investments in petrochemicals
- Europe still depressed
- Middle East and India recovery underway with QoQ growth but still well below pre-pandemic levels

Adjusted for currency effects

^{2.} Organic: adjusted for currency and acquisition effects

in current F)

^{4.} QoQ: Q1 2021 compared to Q4 2020, org. QoQ: adjusted for acquisition impact



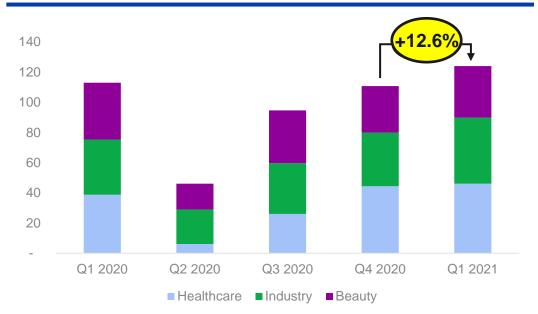
Applicator Systems

Orders already above pre-pandemic level

Order intake (in CHF millions)

Q1 21	Q1 20	YOY	adj. ¹	org.²
124	114	8.4%	9.9%	1.7%

Quarterly order intake (in CHF millions)³



- Orders up 12.6% org. QoQ⁴, up in all segments
- YoY orders up driven by strong Industry (adhesives) on buoyant electronics market; Beauty still 9% below prepandemic on continuing lockdowns
- Healthcare (drug delivery + surgery + dental) largest segment with 37% of division orders, Industry 35%, Beauty 28%
- Transformation of Beauty completed with Bamberg closed and production started in Bechhofen extension
- Received first commercial order for EcopaCC, an applicator which reduces packaging waste by 80%

[.] Adjusted for currency effects

Organic: adjusted for currency and acquisition effects

in current F.

^{4.} QoQ: Q1 2021 compared to Q4 2020, org. QoQ: adjusted for acquisition impact





Takeaways

- Q1 orders solid, above FY21 guidance assumptions
- QoQ (sequential) organic growth in all 4 divisions, particularly APS
- YoY comparison unfavorable on high base and impact of pandemic, but recovery underway since trough in Q3 '20
- Pumps largest segment is now Water. Energy focus remains on margin
- Service back to sequential growth, acceleration expected in H2
- Chemtech growth driven by Renewables (biopolymers) and China
- Applicator Systems above pre-pandemic. Healthcare largest segment
- All other financial KPIs solid, ahead of assumptions
- No change to FY21 guidance, to be reassessed upon H1 results

Q&A





Your Investor Relations contact

Christoph Ladner

Head of Investor Relations

Phone: +41 52 262 30 22

Mobile: +41 79 326 69 70

E-mail: christoph.ladner@sulzer.com

Sulzer Management Ltd

Neuwiesenstrasse 15

8401 Winterthur

Switzerland













www.sulzer.com